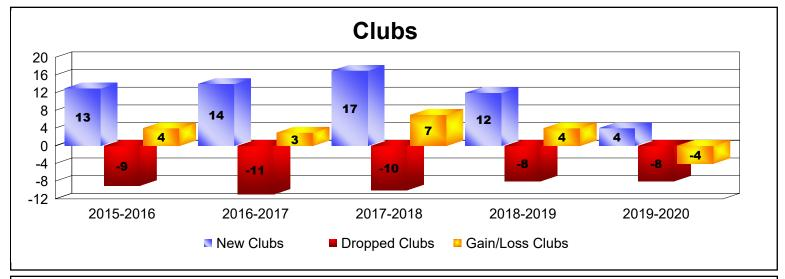
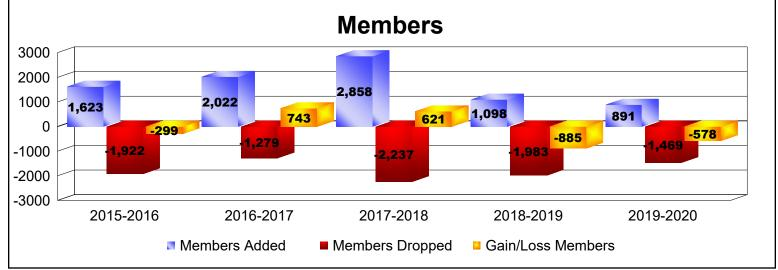
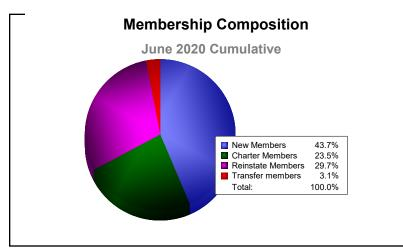
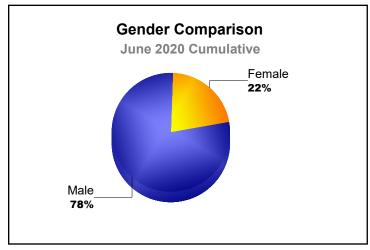
District 324B3 As of June 2020 Cumulative

Year	New Clubs	Dropped Clubs	Gain/ Loss Clubs	New Members	Charter Members	Reinstate Members	Transfer Members	Total Member Added	Total Members Dropped	Gain/ Loss Members
2015-2016	13	-9	4	991	436	150	46	1623	-1922	-299
2016-2017	14	-11	3	1502	365	125	30	2022	-1279	743
2017-2018	17	-10	7	1973	507	316	62	2858	-2237	621
2018-2019	12	-8	4	500	424	159	15	1098	-1983	-885
2019-2020	4	-8	-4	389	209	265	28	891	-1469	-578
Average	12	-9	3	1071	388	203	36	1698	-1778	-80









MBR0065 Page 1 of 1 7/7/2020 3:43:57AM